

#94

#### Power Trip: The Story of Energy

## Dr. Michael Webber February 20, 2015

Produced by and for *Hot Science - Cool Talks* by the Environmental Science Institute. We request that the use of these materials include an acknowledgement of the presenter and *Hot Science - Cool Talks* by the Environmental Science Institute at UT Austin. We hope you find these materials educational and enjoyable.

#### **Power Trip: The Story of Energy**

Hot Science Cool Talks

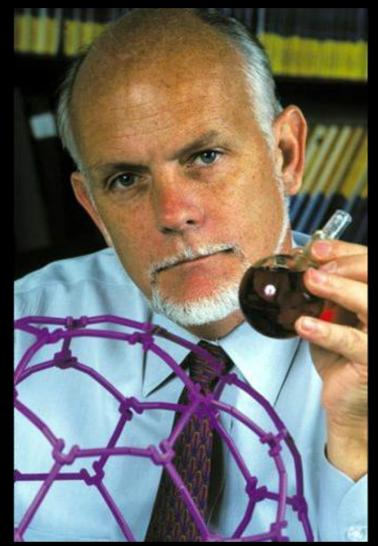
Michael E. Webber



#### Rick Smalley Was A Brilliant Thinker

- Nobel Laureate
- Discovered "Buckyballs"

In the last years of his life, he gave many speeches with a list of the world's top 10 challenges



## Energy Is At The Top of Rick Smalley's List of Humanity's Ten Grandest Challenges

- 1. Energy
- 2. Water
- 3. Food
- 4. Environment
- 5. Poverty

- 6. Terrorism & War
- 7. Disease
- 8. Education
- 9. Democracy
- 10.Population

#### **Energy is Cross-Cutting:** It Touches Just About Every Part of Society

- It is relevant to many sectors
  - -Transportation, electricity, food, water, industry, residential, commercial
- It is relevant to societal issues
  - -Environment, public health, national security, poverty, education, and our way of life



#### **Energy is Good**



- Abundant food
- Clean water
- Productive industry
- Mobility
- Comfortable buildings



# Power Is The Rate At Which We Produce, Move and Consume Energy

**Energy = Power × Time** 

Power = Energy ÷ Time

Power = Work ÷ Time

My friend, Power, has been super stressed all week. His boss keeps making him work overtime. (P=W/t).



#### Power Is Relevant at Many Scales

- watt
- kilowatt (10<sup>3</sup> watts)
- megawatt (10<sup>6</sup> watts)
- gigawatt (10<sup>9</sup> watts)
- terawatt (10<sup>12</sup> watts)
- petawatt (10<sup>15</sup> watts)

## Average Person: 100 watts

- Approximate basal metabolic rate of an adult human body
- A trained
   athlete may
   generate over
   400 watts for a
   period of time.



#### **Average Horse:** 750 watts

 An average horse really does generate 1 horsepower, 746 Watts



February 20, 2015

#### 1 square meter of sunshine: 750 watts



Dr. Michael Webber

 On a clear day in March for northern temperate latitudes

#### Hair Dryer: **1,500** watts



Dr. Michael Webber

• 1,500 Watts is about the maximum safe amount allowed for a standard U.S. power outlet

#### 2015 Toyota Yaris: 79,000 watts

• 106 horsepower



#### 2015 Dodge Viper: 477,250 watts

• 640 horsepower



#### **GE Standard Wind Turbine:** 1,500,000 watts



#### **Diesel-Electric Locomotive:** 3,000,000 watts

• 3 MW, 4,000 horsepower



February 20, 2015

#### Boeing 747: 140,000,000 watts

• 140 MW



Dr. Michael Webber

#### **Peak Generation of Hoover Dam:** 2,074,000,000 watts

Dr. Michael Webber

• 2.074 GW

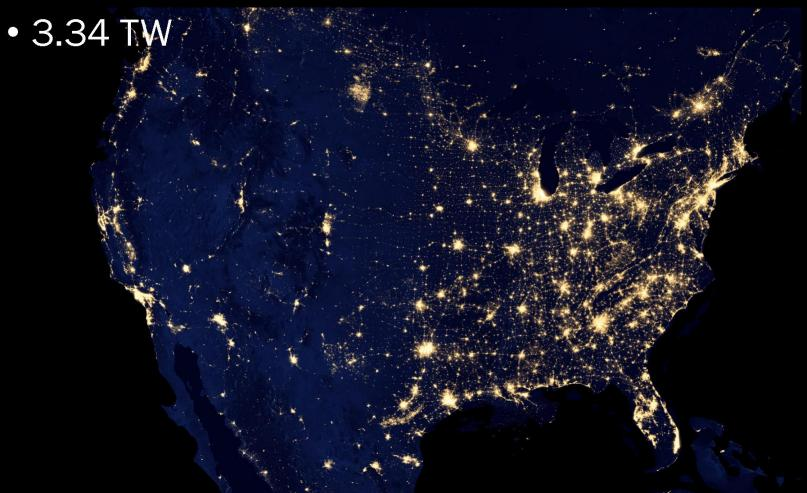


#### **Space Shuttle at Liftoff:** 11,700,000,000 watts

• 11.7 GW



#### **U.S. Power Consumption:** 3,340,000,000,000 Watts



20

#### **Global Power Consumption:** 17,500,000,000,000 watts

Dr. Michael Webber

• 17.5 TW



#### World's most powerful laser pulses by laser still in operation: 1.1 PW

• 1,100,000,000,000,000 watts

Dr. Michael Webber

 Texas Center for High Intensity Laser Science at The University of Texas at Austin



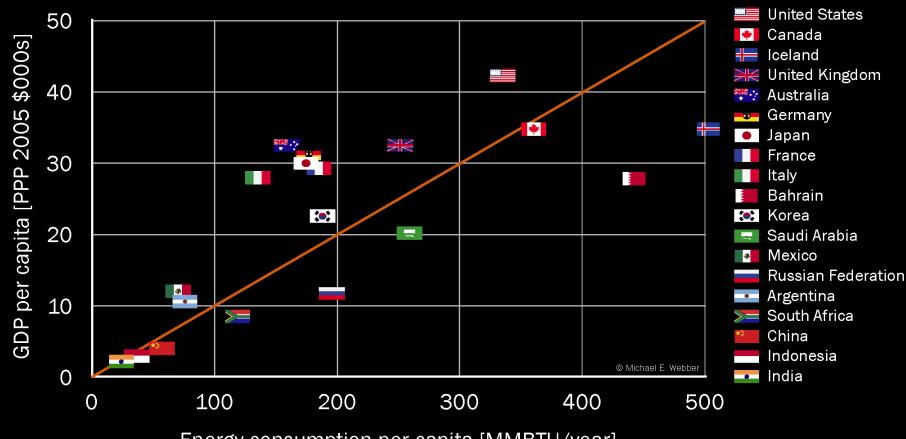
## Total power received by Earth from the Sun: 174 PW

• 174,000,000,000,000,000 watts



#### **Energy Consumption and Affluence Are Correlated**

Source: World Bank 2011 (2005 Data) • Graphic: Michael E. Webber, The University of Texas at Austin



Energy consumption per capita [MMBTU/year]



## The Global Maps of Electricity Consumption and Wealth are Nearly Identical











## The Energy Problem Is Comprised of Three Converging Crises

#### **Resource Depletion**



Flcelloguy at the English language Wikipedia

**Environmental Degradation** 



U.S. Navy

#### **National Security**



U.S. Air Force

All three are related and amplify each other.

### Managing the Good and Bad of **Energy Is the Grand Challenge of** the 21st Century



#### What Is The Status of Energy Today?

Change is afoot...



#### Surprising Energy Facts in the USA



Dr. Michael Webber

- 10% of all energy is for making, moving, storing, and preparing food
  - -We waste 25-50% of that food
  - -There is more energy in the food we throw away than Switzerland uses in an entire year

#### Surprising Energy Facts in the USA



Dr. Michael Webber

 One-third of all energy consumption is just to boil water at power plants to make steam that drives turbines to make electricity.

#### Surprising Energy Facts in the USA



Dr. Michael Webber

- 13% of all energy is for heating, treating and pumping water
  - -We use more water for our light switches and outlets than our taps, shower heads and toilets

#### In Many Parts of the World, It Is The Woman's Responsibility To Fetch Water






Source: OT Luong

February 20, 2015

Source: Corbis Images



# Less Than A Century Ago, That Woman Was American

Piped water systems liberate women

Source: Univ. of Missouri & U.S. Department Of Agriculture, 1920

#### **Energy situations change...**


Dr. Michael Webber




#### For the First Decade of the 21st Century, **Headlines Declared the End of Oil**



October 2003



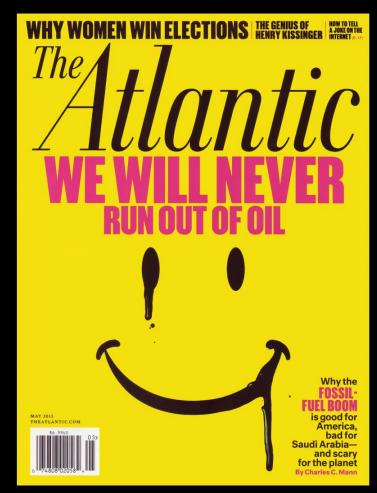
June 2004



August 2005

### This Decade's Headlines are Very **Different**





May 2013

February 20, 2015





37

#### This Decade's Headlines are Very **Different**



December 2014

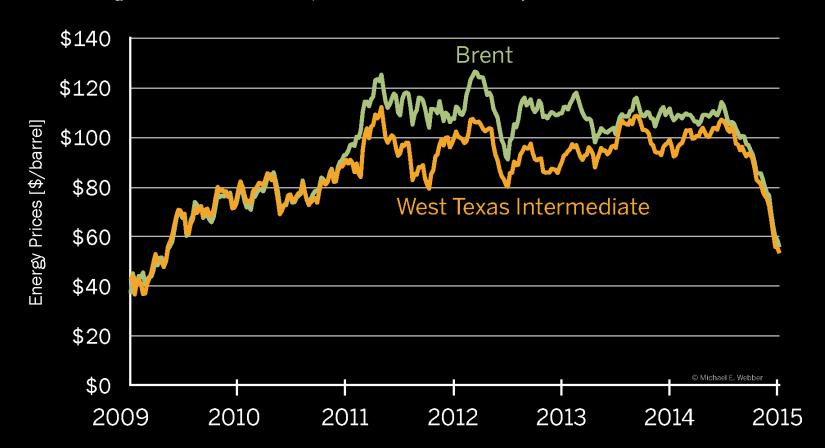
Dr. Michael Webber



# Crude Oil Prices Fell Sharply in Fourth Quarter of 2014

#### 2009-2014 Brent and West Texas Intermediate Crude Oil Prices

Source: U.S. Energy Information Administration • Graphic: Michael E. Webber, The University of Texas at Austin





### Flaring Is A Growing (Glowing?) Problem in the Bakken and Eagle Ford Shales

In North Dakota, Flames of Wasted Natural Gas Light the Prairie



Thirty percent of the natural gas extracted in North Dakota is flared off, like this gas near Ray. More Photos »

Dr. Michael Webber

By CLIFFORD KRAUSS

Published: September 26, 2011



## Flaring From Shale Production Is Visible **From Space**



41

#### The Stars at Night, Are Big and Bright...



Dr. Michael Webber



## **Bakken Shale**



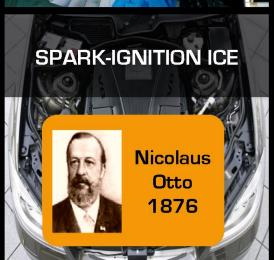


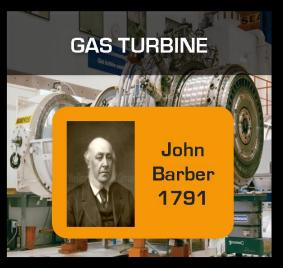
## **Energy Technologies Change** Very Slowly...

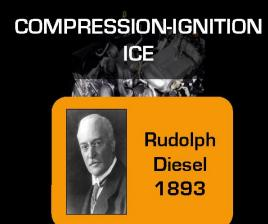


# Four Technologies Are Responsible for >60% of U.S. Energy Consumption



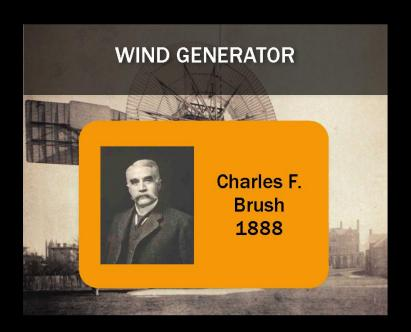


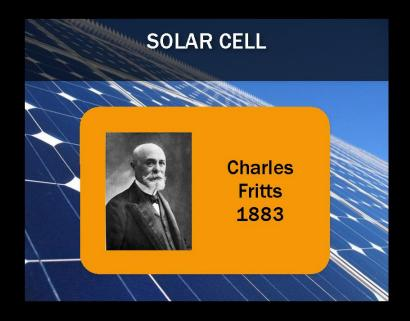






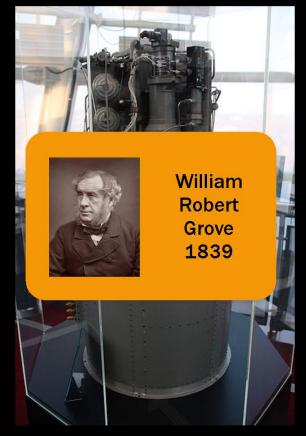
# Modern Renewable Energy Isn't That Modern





#### Space-Age Energy Was Developed Long **Before the Space Age**

Three of these fuel cells powered the Apollo Command/Service Module to and from the Moon.





James Humphreys - SalopianJames • Wikimedia Commons

Dr. Michael Webber

### The Transition to Electric Vehicles Has Been a Long Time Coming

"I can hardly doubt that electro-magnetism will ultimately be substituted for steam to propel machinery."

James Prescott Joule, 1839

Dr. Michael Webber

[Source: Pursuing Power and Light, Bruce Hunt]



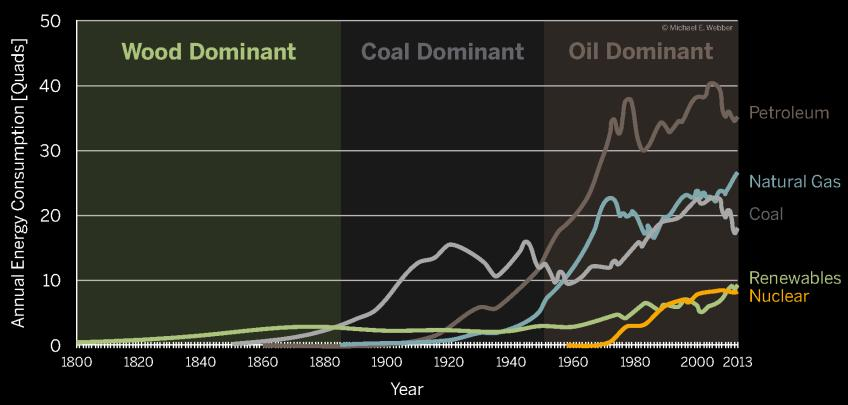
## **Energy transitions have** happened before.



# The U.S. Fuel Mix Has Changed With Time

#### 1800-2013 U.S. Energy Consumption by Source

Source: U.S. Energy Information Administration / October 2014 Monthly Energy Review • Graphic: Michael E. Webber, The University of Texas at Austin

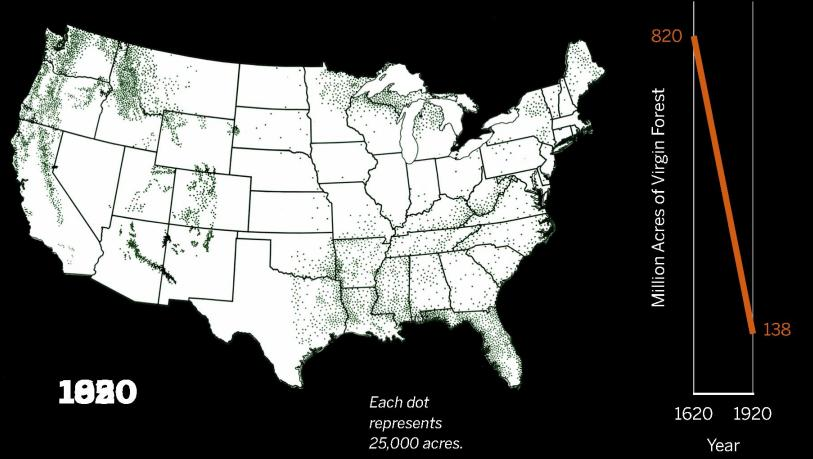




#### The Use of Wood as a Fuel and Feedstock Caused Widespread Deforestation Between 1620-1920

Source: The Relation of Geography to Timber Supply, William B. Greeley, 1925 • Graphic: Michael E. Webber, The University of Texas at Austin

Dr. Michael Webber



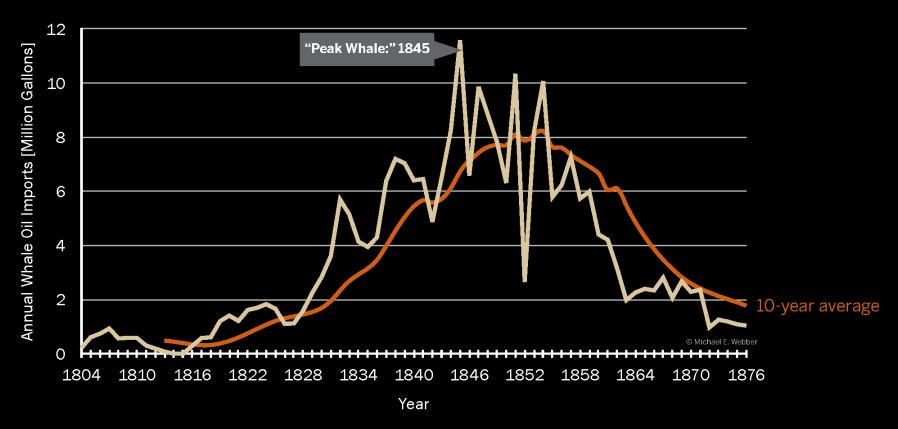


# Whale Oil Supplies Peaked in the Mid-1800s

#### 1804–1876 U.S. Whale Oil Imports from Whaling Ships

Dr. Michael Webber

Source: Alexander Starbuck, History of the American Whale Fishery, 1878, pp. 660-661 • Graphic: Michael E. Webber, The University of Texas at Austin



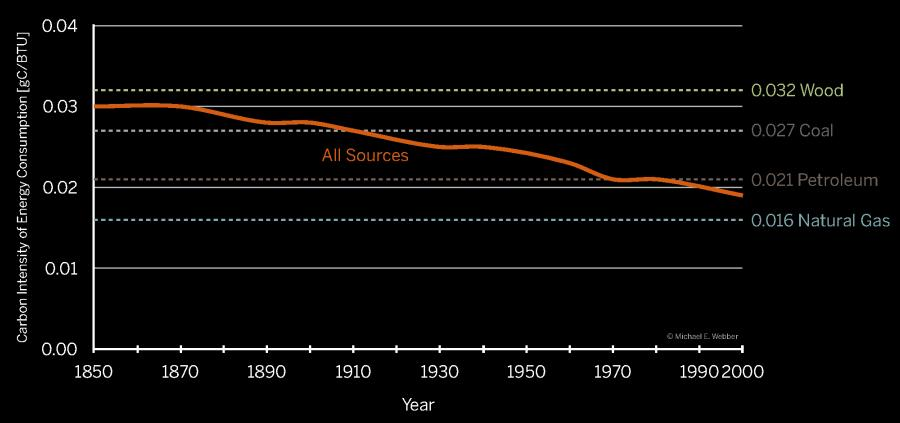


# **Energy Transitions Show a Trend Toward Decarbonization**

#### 1850–2000 U.S. Carbon Intensity of Energy

Dr. Michael Webber

Source: A. Grübler and N. Nakicenovic, Technol. Forecast. Soc. Change, 1996, 53, 97-110 • Graphic: Michael E. Webber, The University of Texas at Austin





## How we use energy has changed from antiquity to the Industrial Revolution.



## There Were Several Old Forms and **Applications of Kinetic Energy**

- Medieval forms of kinetic energy
  - -Dutch and Flemish windmills
  - -Medieval water wheels
  - -Sails
  - -Muscle power
- Medieval uses of kinetic energy

- -Sawing wood
- -Grinding grain
- -Polishing glass
- -Transportation





## There Were Several Old Forms and **Applications of Thermal Energy**

- Medieval forms of thermal energy
  - -Wood
  - –Charcoal
  - –Peat
  - -Dung
  - -Straw
- Medieval uses of thermal energy

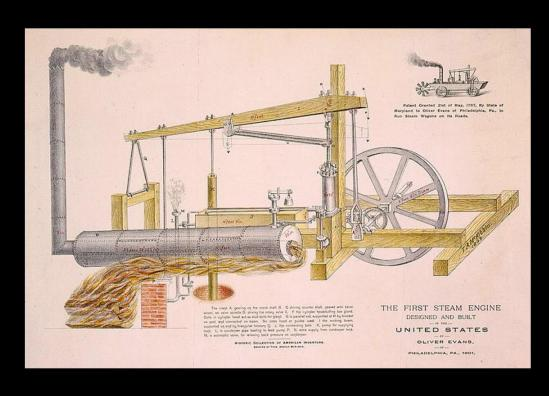
- -Cooking
- -Making glass
- -Boiling soap
- –Making lime



Frau beim Brotbacken, 1854

# The Industrial Revolution's Main Enabler was a Breakthrough in Energy Conversion

- Invention of steam engine in 1700s enables conversion of thermal energy to kinetic energy
- Electricity in 1800s allows thermal to electrical to kinetic energy

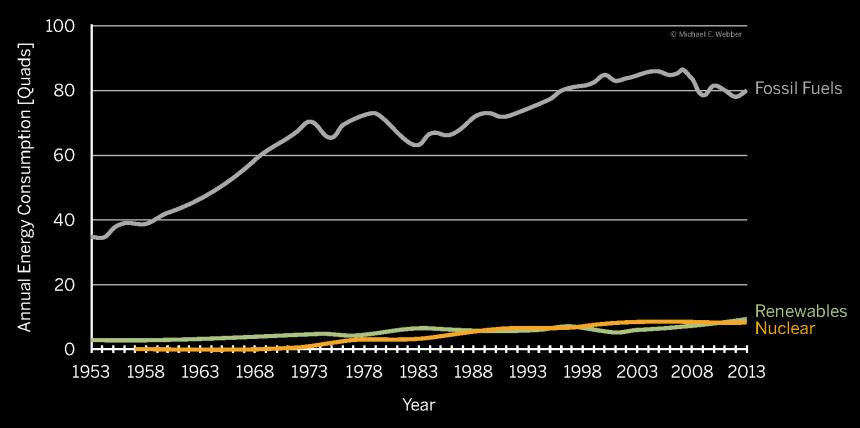


## Fossil Fuels are the Dominant Primary Energy Source in Modern History

#### 1953–2013 U.S. Energy Consumption by Source

Dr. Michael Webber

Source: U.S. Energy Information Administration / October 2014 Monthly Energy Review • Graphic: Michael E. Webber, The University of Texas at Austin





#### What About The Future of Energy?

February 20, 2015

### "It's tough to make predictions, especially about the future."

—Yogi Berra



### We Must Balance Three Priorities While Addressing the Energy Problem



Dr. Michael Webber

Most options for new fuels or technologies solve any one or two priorities, but not all three.

## **Energy Inequities Remain A Vexing Problem**

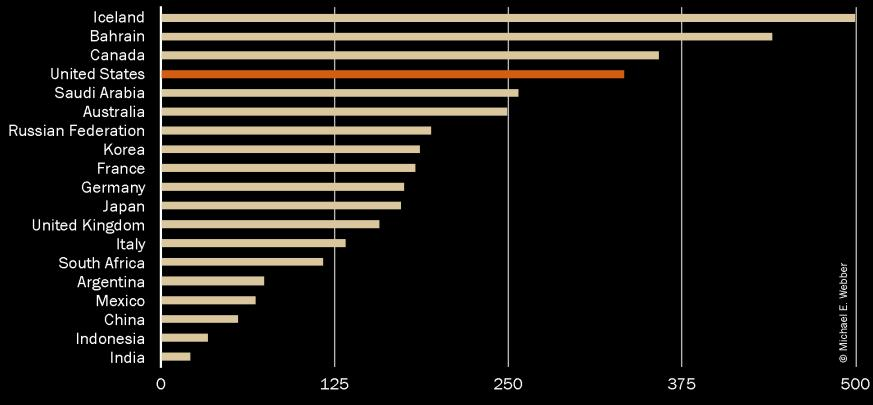


## There Are Great Inequities In Global **Energy Consumption**

#### 2012 Worldwide Per Capita Energy Use

Source: International Energy Agency • Graphic; Michael E. Webber, The University of Texas at Austin

Dr. Michael Webber

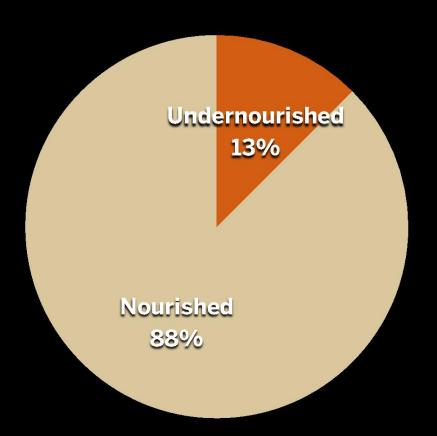


Annual Energy Consumption Per Capita [Million BTU]



#### More Than 12% of World Population Is Undernourished

Source: Food and Agriculture Organization of the United Nations, The State of Food Insecurity in the World 2012 • Graphic: Michael E. Webber, The University of Texas at Austin



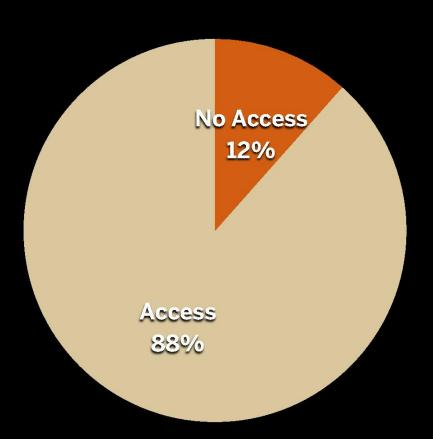
Dr. Michael Webber



CDC/ Dr. Lyle Conrad

#### 12% of World Population Lacks Access to an Improved Drinking Water Source

Source: Food and Agriculture Organization of the United Nations, The State of Food Insecurity in the World 2012 • Graphic: Michael E. Webber, The University of Texas at Austin



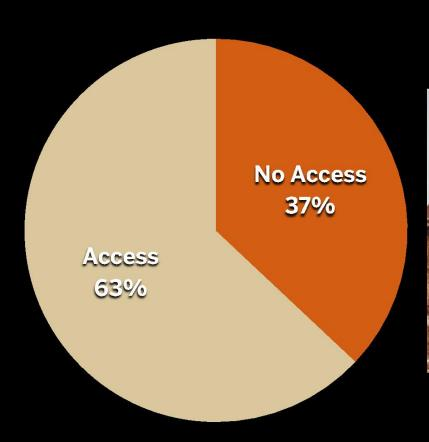
Dr. Michael Webber



Bob Metcalf, Wikipedia Commons

#### 37% of World Population Lack Access to Sanitation Facilities

Source: Food and Agriculture Organization of the United Nations, The State of Food Insecurity in the World 2012 • Graphic: Michael E. Webber, The University of Texas at Austin



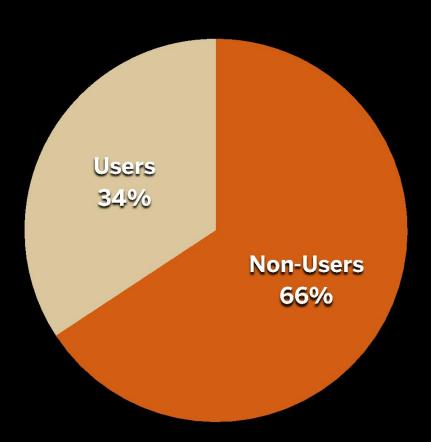
Dr. Michael Webber



Centers for Disease Control

#### Two-Thirds of World Population **Are Not Using the Internet**

Source: www.internetworldstats.com, 2013 • Graphic: Michael E. Webber, The University of Texas at Austin







#### There are Only 600 Million Cars and 250 Million Trucks Worldwide

Source: WorldMapper

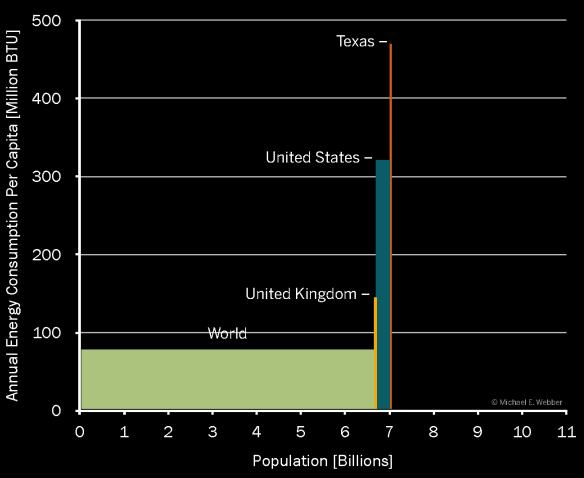


Warren Gretz / NREL

Dr. Michael Webber



### There Are Great Inequities In Global **Energy Consumption**



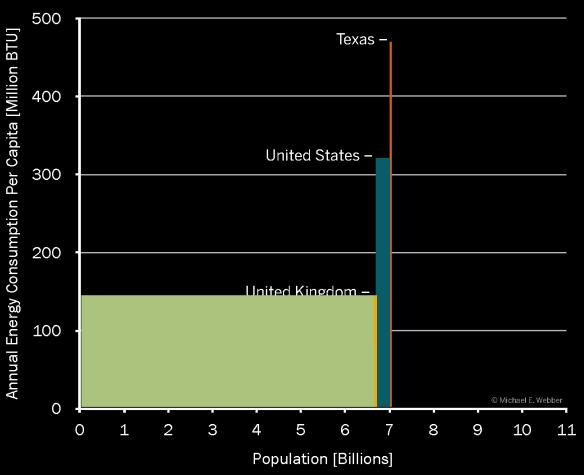
Dr. Michael Webber

Global Energy Consumption



69

# There Are Great Inequities In Global Energy Consumption

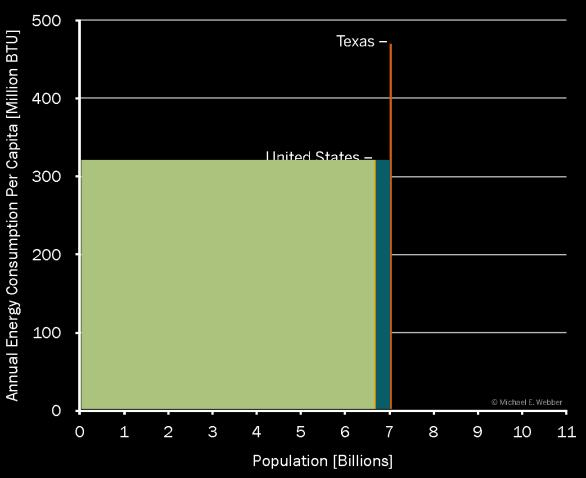


Dr. Michael Webber

**Global Energy Consumption** 



## There Are Great Inequities In Global **Energy Consumption**

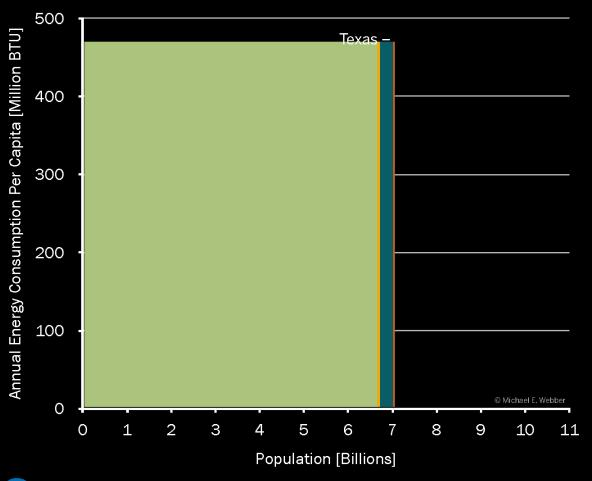


Dr. Michael Webber

Global Energy Consumption



# There Are Great Inequities In Global Energy Consumption

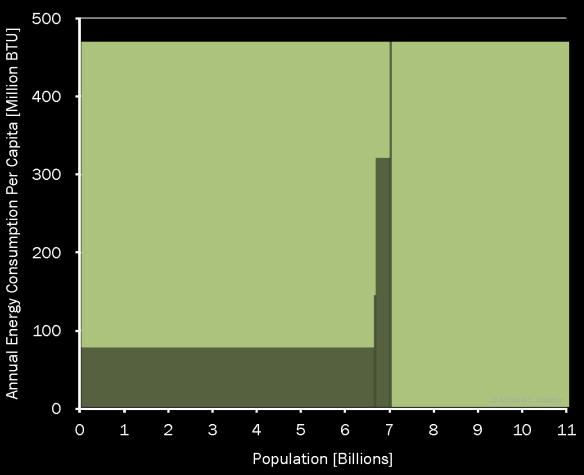


Dr. Michael Webber

**Global Energy Consumption** 



# There Are Great Inequities In Global Energy Consumption



Dr. Michael Webber

**Global Energy Consumption** 



## **Energy is going through a** global transition.

#### Several Global Trends are Driving the Energy System

- Population growth
- Economic growth
- Urbanization
- Industrialization
- Electrification
- Motorization

# Technology Trend 1: **Decreasing Resource Intensity**

Products and services will get leaner

Dr. Michael Webber

#### **Technology Trend 2: Increasing Information Intensity**

Products and services will get smarter

Dr. Michael Webber

### **Technology Trend 3: Increasing Customization**

Dr. Michael Webber

Products & services to be distributed, on-site, tailored




Dr. Michael Webber

 On-site energy production with solar panels



Dr. Michael Webber

 On-site water production with rainwater harvesting, re-use and treatment



Dr. Michael Webber

 On-site manufacturing with 3-D printers



Dr. Michael Webber

On-site healthcare with local sensors and remote diagnosis









Dr. Michael Webber

Increasing democratization of resource decisions will liberate society as a whole, which is a good thing

## So what do we do first while waiting for new technologies?

Dr. Michael Webber

#### We Need More Time

"Turn off the water, Daddy. The scientists need time."

-Evelyn Webber, 7 years old, March 2007

Dr. Michael Webber

#### Conservation Works At Many Scales

- Small scale:
  - -Turn off the water when you brush
  - -Turn off the lights when you leave the room
- Medium scale:
  - Drive an energy-efficient car
  - -Reduce, reuse and recycle
- Large scale:
  - Make cities more compact and smart
  - -Make power plants more efficient



## The world needs resource-conscious people who can lead us to a better path.



February 20, 2015

#### Michael E. Webber, Ph.D.

Deputy Director, Energy Institute
Co-Director, Clean Energy Incubator
Josey Centennial Fellow in Energy Resources
Associate Professor, Mechanical Engineering
The University of Texas at Austin

webber@mail.utexas.edu

www.webberenergygroup.com



THE UNIVERSITY OF TEXAS AT AUSTIN

#### Dr. Michael Webber



Michael Webber is deputy director of the Energy Institute, co-director of the Clean Energy Incubator, and an associate professor of mechanical engineering. He trains the next generation of energy leaders at The University of Texas at Austin through research and education at the convergence of engineering, policy, and commercialization.

Dr. Webber has authored more than 200 publications, holds 4 patents, and serves on the advisory board for *Scientific American*. His television special, *Energy at the Movies*, is currently in national syndication on PBS stations.